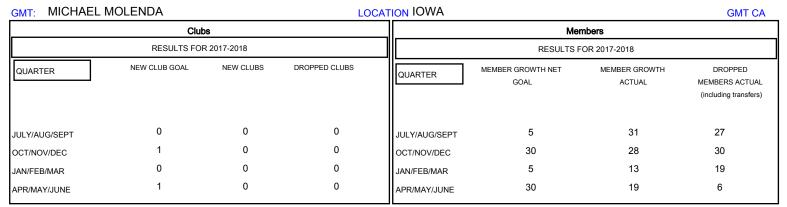
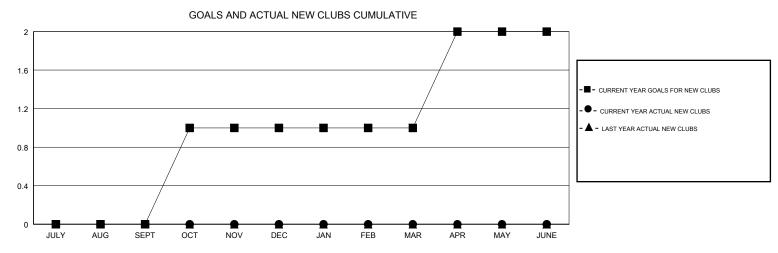


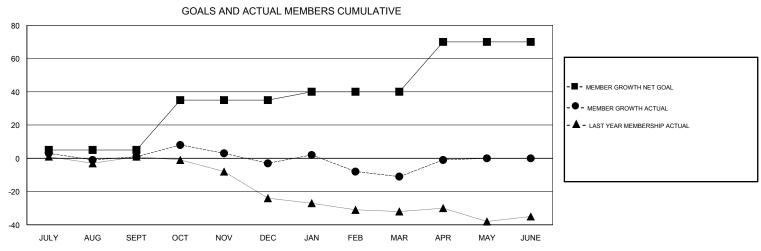
## MONTHLY MEMBERSHIP PROGRESS REPORT

## District 9 EC

Results as of: 04/30/2018







DROPPED CLUBS: 0  DROPPED MEMBERS		30 CLUBS OF 44 ADDED 1 OR MORE NEW MEMBERS	GENDER DISTRIBUTION  MALE 974 (71.88%)  FEMALE 381 (28.12%)  Women Percentage Fiscal Year Goal: 30%	
DECEASED	13	CLICK HERE FOR CUMULATIVE  MEMBERSHIP DATA	TOTAL FAMILY UNIT MEMBERS	336
CLUB CANCELLED	0			470
OTHER	69		FAMILY MEMBERS PAYING HALF DUES	170
TOTAL	82			